



HEAD-TURNING DESIGN. HEART-RACING PERFORMANCE.

Experience the invigorating blend of daring coupe styling, track-proven engineering and driver-inspired connectivity. Infused with the DNA of the Lexus Racing program, this is performance born of refinement.

RC STYLES RC F STYLES RC F STYLES PERFORMANCE DESIGN TECHNOLOGY OWNERSHIP SPECS PACKAGES

BUILD YOUR RC / RC F FIND A DEALER VIEW LEXUS OFFERS



RC 300

- 241-horsepower¹ 2.0-liter turbocharged engine
- Eight-speed Sport Direct-Shift transmission

RC 300 AWD

- 260-horsepower¹ 3.5-liter V6
- All-wheel drive

RC 350

- 311-horsepower¹ 3.5-liter V6
- Available rear-wheel drive or all-wheel drive

RC F SPORT MODELS

- More dynamic F SPORT-tuned Adaptive Variable Suspension
- F SPORT interior and exterior upgrades, including digital instrumentation

RC STYLES



RCF

- F-Adaptive Variable Suspension
- Launch Control³
- Speed-activated rear wing
- 472-horsepower¹ 5.0-liter naturally aspirated V8
- Available Torque Vectoring Differential

RCF FUJI SPEEDWAY EDITION

- Individually numbered from 1 to 50
- 0-60 mph in 3.96 seconds⁴
- Titanium mufflers

- Exclusive Electric
- Carbon fiber hood, roof, front spoiler, rocker-panel splitters, rear diffuser and fixed rear wing

Surge exterior color	
----------------------	--

RCF STYLES



PURE EXHILARATION ON DEMAND

From the agile RC to the RC F SPORT with its available classexclusive Dynamic Rear Steering⁵ to the RC F Fuji Speedway Edition that pushes performance to its limits, every dose of adrenaline is more powerful than the last.

PERFORMANCE







- 0-60 in 5.8 seconds^{1,6} (RC 350)
- Available Torsen^{®7} limited-slip differential

- High-performance Brembo^{®8} braking system
- Available class-exclusive Dynamic Rear Steering⁵

- Steering-wheel-mounted paddle shifters

- Learn more at
- Available Drive Mode Select with Sport S+ and Custom modes

lexus.com/RCPerformance

RC PERFORMANCE



- Only naturally aspirated and largest engine in its class⁹
- Torsen limited-slip differential

- Available Slalom and Track modes
- Michelin[®] Pilot[®] Sport 4 S tires¹⁰
- Titanium mufflers (Fuji Speedway Edition)

Class-exclusive standard
 14.9-inch Brembo carbon-ceramic
 brakes with red calipers⁸
 (Fuji Speedway Edition)

Learn more at lexus.com/RCFPerformance

RC F PERFORMANCE



TURN HEADS AS QUICKLY AS CORNERS

Boasting sculpted lines and a wide, low stancealong with a driver-inspired cockpit that surrounds you with distinctive details throughout-the RC line offers multiple ways to stand out from the crowd. DESIGN



- Available orange brake calipers
- Available Premium Triple-Beam LED headlamps
- Available 19-inch wheels
- Coupe body style with wide, low stance
- Illuminated door handles

Learn more at lexus.com/RCDesign

- Exclusive Black and Yellow NuLuxe^{®11} interior trim color option (F SPORT)

Gray Sti Ď ⁻ SPORT interior showr k and Yellow NuLuxe a

RC DESIGN



- High-back front sport seats
- Available Premium Triple-Beam LED headlamps
- Available orange metallic Brembo brake calipers⁸ —
- Black Alcantara^{®12} interior trim with Blue highlights and Carbon Fiber trim (Fuji Speedway Edition)
- Carbon fiber hood, front spoiler, rocker-panel splitters and rear diffuser (Fuji Speedway Edition)

Learn more at lexus.com/RCFDesign

RCF DESIGN



CONNECTIVITY THAT PUTS YOU EVEN FURTHER IN THE LEAD

The RC and RC F don't just connect you to the road-they connect you, period. Offering a class-leading 10.3-inch multimedia display^{5,9} that is compatible with Apple CarPlay^{®13} and Android Auto^{TM14} you're always at the center of it all.

TECHNOLOGY

RC F SPORT interior shown with White NuLuxe and Dark Gray Streamline t



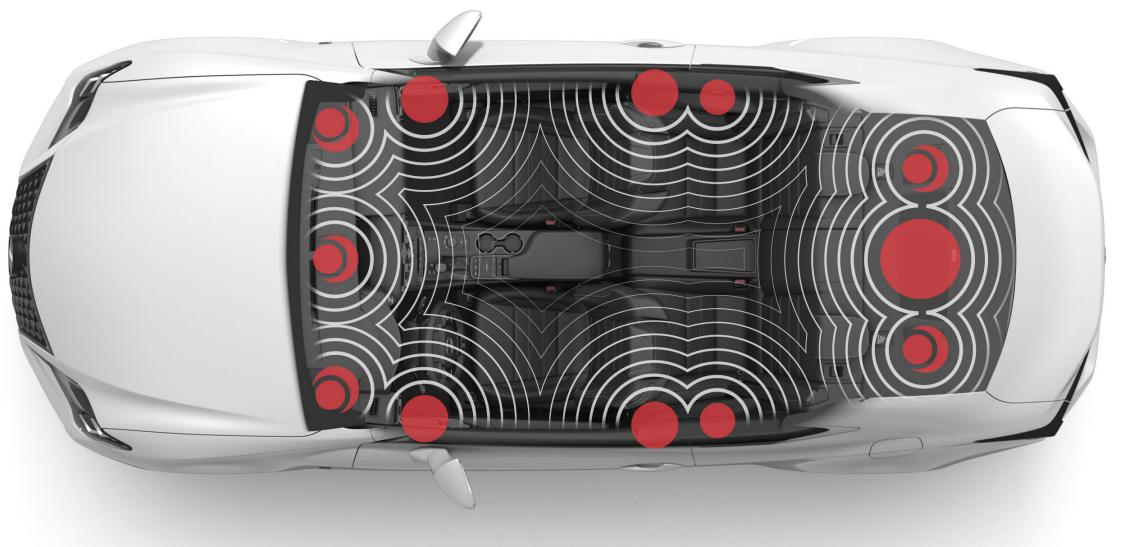


- Performance-inspired instrumentation (RC F SPORT and RC F models)
- Alexa¹⁵ compatibility

- Lexus app (Enform Remote engine start,¹⁶ service scheduling and more)
- Available 10.3-inch split-screen multimedia display
- Apple CarPlay¹³ integration - Android Auto¹⁴ compatibility
- Learn more at

lexus.com/RCTechnology lexus.com/RCFTechnology TECHNOLOGY





DON'T JUST LISTEN. FEEL.

Unlock a deeper appreciation of sound-and experience music in its highest fidelity while being enveloped in a three-dimensional soundscape.

- 17 speakers
- 835 watts amplified power



- 12-channel architecture

- Clari-Fi^{®17} processing

TECHNOLOGY

- Lane Departure Alert with Steering Assist¹⁸
- Intelligent High Beams¹⁹

- High-Speed Dynamic Radar Cruise Control²⁰
- Pre-Collision System with Pedestrian Detection²¹

PEACE OF MIND, STANDARD.

Our integrated suite of class-leading^{5,9} standard active safety equipment, Lexus Safety System+,²² adds peace of mind and convenience to every drive. Learn more at lexus.com/RCSafety lexus.com/RCFSafety



SAFETY



NOT A CAR. A LEXUS.

Lexus ownership goes far beyond the vehicle. From dealership amenities that make you feel like a guest in our home to exclusive event invitations, special offers and more, Lexus rewards the driver at every touchpoint.

OWNERSHIP



- Complimentary shuttle service
- Wi-Fi lounge

- Loaner vehicles²³
- Complimentary maintenance services²⁴
- Convenient pickup and delivery

Learn more at lexus.com/OwnerServices

- Complimentary car wash

œ	S
ш	ш
Ζ	υ
≥	Σ
0	2
-	ш
	S







- Entertainment exclusives
- Elite culinary experiences
- Exclusive retailer offers
- VIP sporting event access
- Resort credits and more

Learn more at

lexus.com/OwnerBenefits

OWNER BENEFITS

RC STYLES



RC 300

Standard features include:

- 241-horsepower¹ turbo with eight-speed paddle-shift transmission
- Rear-wheel drive
- Drive Mode Select
- Lateral performance damper (RWD)
- Steering-wheel-mounted paddle shifters
- Vehicle Dynamics Integrated Management²⁵
- Lexus Multimedia System²⁶ with 7.0-in color display
- Lexus Enform Wi-Fi²⁷ 4GB/three-month trial is included.
- Lexus Enform Safety Connect²⁸ and Service Connect²⁹ Included for the first three and 10 years of ownership, respectively.
- Lexus Enform Remote.¹⁶ Accessible via Lexus app; works with Alexa¹⁵ and Hey Google.³⁰ Included for the first three years of ownership.
- Bluetooth^{®31} and USB³² smartphone connectivity
- Voice Command
- Apple CarPlay^{®13} integration
- Alexa¹⁵ compatibility
- Android Auto^{TM14} compatibility
- Lexus app (Enform Remote¹⁶ engine start, service scheduling, Vehicle Health Reports/Alerts and more)
- Lexus Safety System+22

View all standard features and configure yours at lexus.com/RCBuild



RC 300 AWD

Includes RC 300 features, and adds or replaces:

- 260-horsepower¹ V6 with six-speed paddle-shift transmission
- All-wheel drive
- Heated front seats



RC350

Includes RC 300 features, and adds or replaces:

- 311-horsepower¹ V6 with eight-speed paddle-shift transmission
- Available rear-wheel or all-wheel drive
- Cool-air intake

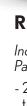


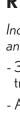
RC 300 F SPORT

Includes RC 300 features and Premium Package, and adds or replaces:

- F SPORT-tuned Adaptive Variable Suspension with Sport S+ and Custom drive modes
- Two-piece front brake rotors with high-friction brake pads³³ (RWD)
- F SPORT 19-in split-five-spoke alloy wheels with Dark Graphite finish and summer tires³⁴
- F SPORT heated and ventilated front seats with enhanced bolsters
- F SPORT interior details including Dark Gray Streamline trim, aluminum pedals and black headliner
- Perforated leather-trimmed shift knob and steering wheel with F SPORT logo
- F SPORT exterior styling including unique front bumper and grille
- Performance-inspired instrumentation with slidina bezel
- Turbo-boost gauge (RWD)











RC300 FSPORT AWD

Includes RC 300 F SPORT features and Premium Package, and adds or replaces:

- 260-horsepower¹ V6 with six-speed paddle-shift transmission

- All-wheel drive

- F SPORT 19-in split-five-spoke alloy wheels with Dark Graphite finish and all-season tires



RC350 FSPORT

Includes RC 300 F SPORT features, and adds or replaces:

- 311-horsepower¹ V6 with eight-speed paddle-shift transmission

- Available rear-wheel or all-wheel drive

- Cool-air intake

RC 300 / RC 300 F SPORT





RC 300 F SPORT AWD

RC 300 AWD /

HORSEPOWER¹

3.5-LITER ENGINE

RC 350 / **RC 350 F SPORT**



3.5-LITER ENGINE

RC 350 AWD / **RC 350 F SPORT AWD**



3.5-LITER ENGINE

HORSEPOWER¹

RCF



SPORT DIRECT-SHIFT AUTOMATIC TRANSMISSION

0-60 MPH (SEC)^{1,6}

CITY / HWY / CMB

EPA-ESTIMATED MPG³⁵

SPORT DIRECT-SHIFT

AUTOMATIC TRANSMISSION

0-60 MPH (SEC)^{1,6}

CITY / HWY / CMB

AUTOMATIC TRANSMISSION

0-60 MPH (SEC)^{1,6}

SPORT DIRECT-SHIFT

AUTOMATIC TRANSMISSION

0-60 MPH (SEC)^{1,6}

AUTOMATIC TRANSMISSION

EPA-ESTIMATED MPG³⁵

CITY / HWY / CMB EPA-ESTIMATED MPG³⁵

CITY / HWY / CMB **EPA-ESTIMATED MPG³⁵**



CITY / HWY / CMB EPA-ESTIMATED MPG³⁵

Learn more at lexus.com/RCSpecs or at lexus.com/RCFSpecs









0-60 MPH (SEC)⁴

CITY / HWY / CMB EPA-ESTIMATED MPG³⁵

RC PACKAGES

PREMIUM PACKAGE

- Lexus Memory System for driver's seat, outside mirrors and steering column
- Power tilt-and-telescopic steering column
- Heated and ventilated front seats
- Rain-sensing windshield wipers

ALL-WEATHER PACKAGE

- Headlamp washers
- Water-repellent front-door glass
- Windshield wiper de-icer
- Fast-response interior heater

RC OPTIONS

- Intuitive Parking $\mathsf{Assist}^{\mathsf{39}}$
- Heated steering wheel
- F SPORT heated steering wheel
- Torsen limited-slip rear differential (RC F SPORT RWD)
- Premium Triple-Beam LED headlamps

NAVIGATION PACKAGE


- Navigation System³⁶ with 10.3-in color multimedia display
- Lexus Enform Dynamic Navigation.³⁷ Included for the first three years of ownership.
- Dynamic Voice Command $^{\rm 37}$
- Lexus Enform Destination Assist.³⁸ Included for the first three years of ownership.

NAVIGATION + MARK LEVINSON AUDIO PACKAGE

Includes Navigation Package, plus:

- Mark Levinson^{®17} 17-speaker, 835-watt Premium Surround Sound Audio System with Clari-Fi audio processing

- Orange brake calipers (RC F SPORT RWD)
- Power moonroof
- Lexus Dynamic Handling with Dynamic Rear Steering and Variable Gear-Ratio Steering (RC 350 F SPORT RWD)
- Mark Levinson 17-speaker, 835-watt Premium Surround Sound Audio System



RC WHEELS



18-in

Split-five-spoke alloy wheels STANDARD



19-in



19-in

Split-five-spoke alloy wheels with Dark Graphite finish

STANDARD RC F SPORT







19-in

F SPORT split-nine-spoke alloy accessory wheels⁴⁰

AVAILABLE



RCF STYLES



RC F

Standard features include:
- 472-horsepower ¹ V8 with eight-speed paddle-shift transmission
- Launch Control ³
- Torsen limited-slip rear differential
- F-Adaptive Variable Suspension
- Speed-activated rear wing
- Drive Mode Select with Sport S/S+ and Custom modes
 Performance-inspired instrumentation including G-force display and lap timer
- Bi-LED headlamps and daytime running lights
- Alexa ¹⁵ compatibility
- Android Auto ¹⁴ compatibility
- Apple CarPlay ¹³ integration
- Lexus Multimedia System with Remote Touchpad ²⁶
- Brembo ⁸ six-piston front calipers and four-piston rear calipers
- 10-speaker Premium Sound System
- Lexus Enform Wi-Fi. ²⁷ 4GB/three-month trial is included.
- Lexus Enform Remote. ¹⁶ Accessible via Lexus app; works with Alexa ¹⁵ and Hey Google. ³⁰ Included for the first three years of ownership.
- Lexus Safety System+ ²²

- Lexus Enform Safety Connect²⁸ and Service Connect²⁹ Included for the first three and 10 years of ownership, respectively.
- Vehicle Dynamics Integrated Management²⁵





RCF FUJI SPEEDWAY EDITION

Includes RCF features, and adds or replaces:

- Carbon fiber hood, roof, front spoiler, rocker-panel splitters, rear diffuser and fixed rear wing
- Titanium mufflers
- Brembo⁸ carbon-ceramic brakes with red brake calipers
- Blue Carbon Fiber interior trim
- Black and Blue Alcantara¹² interior trim
- SmartAccess card key^{41,42} with F logo
- Exclusive Fuji Speedway Edition serialized badge

RCF PACKAGES

PREMIUM PACKAGE

- Power tilt-and-telescopic steering column
- Leather-trimmed interior
- Heated and ventilated front seats
- Heated steering wheel
- Rear-seat center console with cupholders
- Rear-seat center armrest with trunk pass-through
- Intuitive Parking Assist³⁹
- 19-in hand-polished 20-spoke forged alloy wheels

CARBON PACKAGE

Includes Premium Package, and adds or replaces:

- Carbon fiber roof, front spoiler, rockerpanel splitters, rear diffuser and speedactivated rear wing
- Black Carbon Fiber interior trim
- 19-inch staggered-width Matte Black forged alloy wheels

RCF OPTIONS

- Premium Triple-Beam LED headlamps
- Power moonroof
- Orange metallic Brembo⁸ brake calipers

- **NAVIGATION + MARK LEVINSON** AUDIO PACKAGE
- Navigation System³⁶ with 10.3-in color multimedia display
- Lexus Enform Dynamic Navigation.³⁷ Included for the first three years of ownership.
- Dynamic Voice Command³⁷
- Lexus Enform Destination Assist.³⁸ Included for the first year of ownership.
- Mark Levinson Premium Surround Sound Audio System with 835-watt Class-D amplifier, 17 speakers and Clari-Fi technology

ALL-WEATHER PACKAGE

- Windshield wiper de-icer
- Headlamp washers

- Torque Vectoring Differential
- Intuitive Parking Assist³⁹



RCF WHEELS



19-in

Dark Metallic 20-spoke forged alloy wheels by BBS®43 STANDARD



19-in

Hand-polished 20-spoke forged alloy wheels by BBS⁴³ STANDARD RC F with Premium Package



19-in

Matte Black split-10-spoke forged alloy wheels by BBS⁴³ STANDARD RCF with Carbon Package







19-in

Ultra-lightweight forged alloy wheels by BBS⁴³

STANDARD RC F Fuji Speedway Edition ELECTRIC SURGE EXTERIOR

BLACK AND BLUE ALCANTARA

RCF FUJI SPEEDWAY EDITION


RCF FUJI SPEEDWAY EDITION

BLUE CARBON FIBER

TRIM

This page is meant to represent color combinations for exterior, interior seat surfaces and trims available on the RC and RC F lines. For specific combination details, which can vary by style, visit lexus.com/RCBuild or lexus.com/RCFBuild.





GRECIAN WATER EXTERIOR

PLAYA NULUXE	GLAZED CARAMEL NULUXE	BLACK NULUXE	LINEAR DARK MOCHA WOOD
INTERIOR	INTERIOR	INTERIOR	TRIM
RC	RC	RC	

This page is meant to represent color combinations for exterior, interior seat surfaces and trims available on the RC and RC F lines. For specific combination details, which can vary by style, visit lexus.com/RCBuild or lexus.com/RCFBuild.



LINEAR ESPRESSO WOOD TRIM

RC

ULTRASONIC BLUE MICA 2.0* EXTERIOR

WHITE NULUXE INTERIOR	BLACK NULUXE INTERIOR	BLACK AND YELLOW NULUXE INTERIOR	BLACK LEATHER INTERIOR	WHITE AND BLACK LEATHER INTERIOR	CIRCUIT RED AND BLACK LEATHER INTERIOR	DARK GRAY STREAMLINE TRIM
RC F SPORT	RC F SPORT	RC F SPORT	RC F	RC F	RC F	RC F SPORT

This page is meant to represent color combinations for exterior, interior seat surfaces and trims available on the RC and RC F lines. For specific combination details, which can vary by style, visit lexus.com/RCBuild or lexus.com/RCFBuild.








RCF

INFRARED* EXTERIOR

WHITE NULUXE INTERIOR	PLAYA NULUXE INTERIOR	GLAZED CARAMEL NULUXE INTERIOR	BLACK NULUXE INTERIOR	BLACK LEATHER INTERIOR	WHITE AND BLACK LEATHER INTERIOR	LINEAR DARK MOCHA WOOD TRIM	LINEAR ESPRESSO WOOD TRIM	DARK GRAY STREAM- LINE TRIM
RC F SPORT	RC	RC	RC RC F SPORT	RC F	RC F	RC	RC	RC F SPOI

This page is meant to represent color combinations for exterior, interior seat surfaces and trims available on the RC and RC F lines. For specific combination details, which can vary by style, visit lexus.com/RCBuild or lexus.com/RCFBuild.



WHITE NULUXE INTERIOR	BLACK NULUXE INTERIOR	BLACK AND YELLOW NULUXE INTERIOR	BLACK LEATHER INTERIOR	WHITE AND BLACK LEATHER INTERIOR	DARK GRAY STREAMLINE TRIM	BLACK CARBON FIBER TRIM
RC F SPORT	RC F SPORT	RC F SPORT	RC F	RC F	RC F SPORT	RC F

This page is meant to represent color combinations for exterior, interior seat surfaces and trims available on the RC and RC F lines. For specific combination details, which can vary by style, visit lexus.com/RCBuild or lexus.com/RCFBuild.



WHITE NULUXE INTERIOR	PLAYA NULUXE INTERIOR	GLAZED CARAMEL NULUXE INTERIOR	CIRCUIT RED NULUXE INTERIOR	BLACK NULUXE INTERIOR	BLACK AND YELLOW NULUXE INTERIOR	LINEAR DARK MOCHA WOOD TRIM
RC F SPORT	RC	RC	RC F SPORT	RC RC F SPORT	RC F SPORT	RC

This page is meant to represent color combinations for exterior, interior seat surfaces and trims available on the RC and RC F lines. For specific combination details, which can vary by style, visit lexus.com/RCBuild or lexus.com/RCFBuild.



LINEAR ESPRESSO WOOD TRIM

DARK GRAY STREAMLINE TRIM


RC

RC F SPORT

CAVIAR EXTERIOR

WHITE NULUXE INTERIOR	PLAYA NULUXE INTERIOR	GLAZED CARAMEL NULUXE INTERIOR	CIRCUIT RED NULUXE INTERIOR	BLACK NULUXE INTERIOR	BLACK AND YELLOW NULUXE INTERIOR	BLACK LEATHER INTERIOR	WHITE AND BLACK LEATHER INTERIOR	CIRCUIT RED AND BLACK LEATHER INTERIOR	LINEAR DARK MOCHA WOOD TRIM	LINEAR ESPRESSO WOOD TRIM
RC F SPORT	RC	RC	RC F SPORT	RC RC F SPORT RC F	RC F SPORT	RC F	RC F	RC F	RC	RC

This page is meant to represent color combinations for exterior, interior seat surfaces and trims available on the RC and RC F lines. For specific combination details, which can vary by style, visit lexus.com/RCBuild or lexus.com/RCFBuild.



RC F SPORT

RC F

RCF

ATOMIC SILVER EXTERIOR

WHITE NULUXE INTERIOR	PLAYA NULUXE INTERIOR	GLAZED CARAMEL NULUXE INTERIOR	CIRCUIT RED NULUXE INTERIOR	BLACK NULUXE INTERIOR	BLACK AND YELLOW NULUXE INTERIOR	LINEAR DARK MOCHA WOOD TRIM
RC F SPORT	RC	RC	RC F SPORT	RC RC F SPORT	RC F SPORT	RC

This page is meant to represent color combinations for exterior, interior seat surfaces and trims available on the RC and RC F lines. For specific combination details, which can vary by style, visit lexus.com/RCBuild or lexus.com/RCFBuild.



LINEAR ESPRESSO WOOD TRIM

DARK GRAY STREAMLINE TRIM

RC

RC F SPORT

EMINENT WHITE PEARL* EXTERIOR

PLAYA NULUXE	GLAZED CARAMEL NULUXE	BLACK NULUXE	LINEAR DARK MOCHA WOOD
INTERIOR	INTERIOR	INTERIOR	TRIM
RC	RC	RC	RC

This page is meant to represent color combinations for exterior, interior seat surfaces and trims available on the RC and RC F lines. For specific combination details, which can vary by style, visit lexus.com/RCBuild or lexus.com/RCFBuild.



RC

WHITE NULUXE INTERIOR	CIRCUIT RED NULUXE INTERIOR	BLACK NULUXE INTERIOR	BLACK AND YELLOW NULUXE INTERIOR	BLACK LEATHER INTERIOR	WHITE AND BLACK LEATHER INTERIOR	CIRCUIT RED AND BLACK LEATHER INTERIOR	DARK GRAY STREAMLINE TRIM
RC F SPORT	RC F SPORT	RC F SPORT RC F	RC F SPORT	RC F	RC F	RC F	RC F SPORT

This page is meant to represent color combinations for exterior, interior seat surfaces and trims available on the RC and RC F lines. For specific combination details, which can vary by style, visit lexus.com/RCBuild or lexus.com/RCFBuild.







ACCESSORIES

- All-weather cargo mat⁴⁴
- All-weather floor liners⁴⁵
- 19-in split-nine-spoke forged alloy wheels
- Alloy wheel locks
- Carpet cargo mat⁴⁴
- Door edge film by 3M^{TM46}
- Door edge guards
- Emergency assistance kit

- First aid kit
- Glass breakage sensor
- Illuminated door sills
- Key gloves with Lexus logo
- Mudguards
- Paint protection film by 3M^{TM47}
- Rear bumper appliqué
- Rear spoiler

F SPORT ACCESSORIES

- F SPORT split-nine-spoke alloy accessory wheels⁴⁰
- Carpet cargo mat⁴⁴
- Carpet floor mats⁴⁵
- Key gloves with F logo
- Rear bumper appliqué





Learn more at lexus.com/Accessories





LEXUS PERFORMANCE DRIVING SCHOOL

The Lexus Performance Driving School is a full-day program where you'll get to experience vehicles infused with the DNA of the RCF GT3 racecar firsthand. Designed to build driving skills and confidence-on and off the track-it's nothing short of pure exhilaration.





Driver Development

Elevate your driving skills with personalized coaching across a variety of driving activities, from cornering to throttle techniques.



Lexus Performance

Learn how Lexus performance design, features and technologies deliver a feeling of extreme driver engagement and a pure passion for driving.



Iconic Circuits

Unleash your driving prowess at two iconic circuits: The renowned Circuit of the Americas and WeatherTech Raceway Laguna Seca.



Learn more at LexusPerformanceDrivingSchool.com

Restrictions for participation apply, including but not limited to: minimum age requirements, valid driver's license and proof of insurance.

PERFORMANCE DRIVING SCHOOL



BUILD YOUR RC

BUILD YOUR RCF

FIND A DEALER

VIEW LEXUS OFFERS

WARRANTY Four-year/50,000-mile Lexus Limited Warranty. Six-year/70,000-mile Powertrain Warranty. Six-year/unlimited-mileage Corrosion Perforation Warranty. All warranties with zero deductible. See the RC and RC F Warranty and Services Guide at your Lexus dealer for details.

1. Ratings achieved using the required premium unleaded gasoline with an octane rating of 91 or higher. If premium fuel is not used, performance will decrease. 2. Infrared, Ultras Onic Blue Mica 2.0 available for an additional limitations and details. 4. 0-60 in 3.96 seconds is applicable to the RC F Fuji Speedway Edition only. AMCI Testing Certified. 5. 2022 RC vs. 2021/2022 competitors. Information from manufacturers' websites as of 7/13/2021. 6. Performance figures are for comparison only and were obtained with prototype vehicle by professional drivers. 7. Torsen[®] is a registered trademark of Freni Brembo is a registered trademark of JEKT forsen, Inc. 8. Brembo is a registered trademark of Freni Brembo is a registered trademark of Freni Brembo is a registered trademark of JEKT forsen, Inc. 8. Brembo is a registered trademark of Freni Brembo is a registe Amazon Alexá functionality is available for in-vehicle use of Alexa. Data charges may apply for certain functions. Apps and services subject to change at any time without notice. To learn more, go to https://www.lexus.com/enform. To learn more about Lexus app are both required to begin in-vehicle use of Alexa. Data charges may apply for certain functions. Apps and safe to do so (e.g., do not remote a garce or vehicle is in an enclosed space or vehicle is control, including an operative telematics device, a cellular connection, GPS signal, and the availability of a compatible wireless network, without which system functionality and availability and availability of a compatible wireless network, without which system functionality and availability of a compatible or precluded. Service may vary by to The base of the provide state limitations and details. 23. Subject to baner vehicle availability at Service Dealership. Please refer to your vehicle's Warranty and Services Guide for services apply to Lexus vehicles registered and normally operated in the
territories and Canada. 25. Vehicle Dynamics Integrated Management (VDIM) is an electronic system designed to help the driver maintain vehicle control under adverse conditions, weather and driver steering input can all affect whether VDIM will be effective in preventing a loss of control. See Owner's Manual for additional limitations and details. 26. Be sure to obey traffic regulations of the driver maintain vehicle control under adverse conditions. It is not a substitute for safe and attentive driving practices. Factors including speed, road conditions, weather and driver steering input can all affect whether VDIM will be effective in preventing a loss of control. See Owner's Manual for additional limitations and details. maintain awareness of road and traffic conditions at all times. 27. Eligible vehicle and wireless service not availability of a compatible wireless and the availability of a compatible wireless and service not availability of a compatible wireless and the availability of a compatible wireless and the availability of a compatible wireless and the availability of a compatible wireless and service not availability of a compatible wireless and the availability of a compatible wireless and service not availability of a compatible wireless and service not available everywhere. Valid in the contiguous U.S. and Alaska. Do not driven a compatible wireless and service not availability of a compatibility of a distracted. Go to att.com/lexus for terms and conditions. Data usage and charges apply. Up to 5 devices can be supported using in-vehicle connectivity. Apps and services subject to change at any time without notice. The Enform Wi-Fi trial begins at the time of activation and expires when 4GB of data is used or when the 3-month period ends. Subscription required after trial. Terms and conditions apply. **28.** Safety Connect depends on factors outside of Lexus' control, including an operative stole control, including an operative stole contectivity. Apps and services subject to change at any time without notice. The Enform Wi-Fi trial begins at the time of activation and expires subject to change at any time without notice control, including an operative stole control control contection, GPS signal, and the availability of a compatible wireless network, without which system functionality and availability may be limited or precluded, including access to response center and emergency support. Stolen Vehicle Locator. Some features may require the Lexus app. Registration required. Subscription required after trial. Service subject to change at any time without notice. Terms of Use apply. Data charges may apply. Service may vary by vehicle and region. See usage precautions and service limitations in Owner's Manual and lexus contention practices, please visit https://www.lexus.com/privacyvts/. The Safety Connect trial period is at no extra cost and begins on the original date of purchase or lease of a new vehicle. Paid subscription required after trial to access service. 29. Information provided is based on the last time data was collected from the vehicle and is not real-time data. Service Connect depends on factors outside of Lexus' control, including an operative telematics device, a cellular connection, GPS signal, and the availability of a compatible wireless network, without which system functionality and availability of a compatible wireless network, system functionality and availability of a compatible wireless network, without which system functionality and availability of a compatible of region. Registration required. Subscription required. subject to change at any time without notice. Terms of Use apply. Data charges may apply. See usage precautions and service limitations in Owner's Manual and lexus.com/enform for additional details. To learn about Lexus Enform's connected services, please visit https://www.lexus.com/enform for additional details. To learn about Lexus Enform's connected services at a collection, use, sharing and retention practices, please visit https://www.lexus.com/enform for additional details. To learn about Lexus Enform's connect trial period is at no extra cost and begins on the original date of purchase or lease of a new vehicle. Subscription required is at no extra cost and begins on the original date of purchase or lease of a new vehicle. after trial. Service Connect renewal will be included when Safety Connect, or Destination Assist connected service renewal is selected. Service Connect is not renewable as a stand-alone service. **30.** Google LLC. Always drive safely and obey traffic laws. Functionality depends on many factors outside of Lexus control. Actions and services subject to change at any time without notice. To learn more, go to lexus com/enform. To learn more, go to lexus com/enform. To learn more, go to lexus com/enform. ore about Lexus' data collection, use, sharing and retention practices, please visit https://www.lexus.com/privacyvts/. 31. The Bluetooth word mark and logos are registered trademarks owned by Bluetooth SIG, Inc. and any use of such marks by Lexus is under license. A compatible Bluetooth word mark and logos are registered trademarks owned by Bluetooth SIG, Inc. and any use of such marks by Lexus is under license. A compatible Bluetooth-enabled phone must first be paired. Phone performance depends on software, coverage and carrier. 32. May not be compatible Bluetooth word mark and logos are registered trademarks owned by Bluetooth SIG, Inc. and any use of such marks by Lexus is under license. A compatible Bluetooth-enabled phone must first be paired. Phone performance depends on software, coverage and carrier. 32. May not be compatible Bluetooth word mark and logos are registered trademarks owned by Bluetooth SIG, Inc. and any use of such marks by Lexus is under license. A compatible Bluetooth-enabled phone must first be paired. Phone performance depends on software, coverage and carrier. 32. May not be compatible Bluetooth word mark and logos are registered trademarks owned by Bluetooth SIG, Inc. and any use of such marks by Lexus is under license. A compatible Bluetooth-enabled phone must first be paired. Phone performance depends on software, coverage and carrier. brakes may require additional maintenance, be louder and have a shorter life than conventional brakes, depending on driving conditions. 34. Tire life may be substantially less than mileage expectancy, depending on driving conditions. 35. EPA-estimated MPG. Use for comparison purposes only. Your mileage will vary for many reasons, including your vehicle's condition and how/where you drive. See www.luelec ov. **36.** Be sure to obey traffic regulations and maintain awareness of road and traffic conditional ty, availability and accuracy of information provided by the system depend on many factors, and service may not be available in every location. Use common sense when relying on information provided. Services and programming subject to change. Updates may be available from your dealer at an additional cost. See Owner's Manual for additional limitations and details. **37**. Be sure to obey traffic regulations and maintain awareness of road and traffic conditions at all times. Dynamic Navigation and Dynamic Voice Command are dependent on factors outside of Lexus' control, including an operative telematics device, a cellular connection, GPS signal, and the availability of a compatible wireless network, without which system functionality and availability may be limited or precluded. Services not available in every city or roadway. Use common sense when relying on information provided. Service may vary by vehicle and region. Registration is required. Subscription required after trial. Terms of Use apply. Data charges may apply. See Owner's Manual and lexus.com/enform for additional limitations and begins on the original date of purchas or lease of a new vehicle. Paid subscription required after trial to access the service. **38**. Destination Assist depends on factors outside of Lexus' control, including an operative telematics device, a cellular connection, GPS signal, and the availability of a compatible wireless network, without which system functionality and availability of a compatible wireless network, without which system functionality and availability of a compatible wireless. required after trial. Services subject to change at any time without notice. Terms of Use apply. Data charges may apply. See Owner's Manual and lexus.com/enform for additional limitations and details. To learn about Lexus Enform's connected services data collection, use, sharing and retention practices, please visit https://www.lexus.com/enform for additional limitations and details. To learn about Lexus Enform's Connected services data collection, use, sharing and retention practices, please visit https://www.lexus.com/enform for additional limitations and details. To learn about Lexus Enform's Connected services data collection, use, sharing and retention practices, please visit https://www.lexus.com/enform's connected services data collection, use, sharing and retention for additional limitations and details. To learn about Lexus Enform's Connected services data collection, use, sharing and retention for additional limitations and details. To learn about Lexus Enform's Connected services data collection, use, sharing and retention for additional limitations and details. To learn about Lexus Enform's Connected services data collection, use, sharing and retention for additional limitations and details. To learn about Lexus Enform's Connected services data collection, use, sharing and retention for additional limitations and details. To learn about Lexus Enform's Connected services data collection, use, sharing and retention for additional limitations and details. To learn about Lexus Enform's Connected services data collection, use, sharing and retention for additional limitations and details. To learn about Lexus Enform's Connected services data collection, use, sharing and retention for additional limitations and details. To learn about Lexus Enform's Connected services data collection, use, sharing and retention for additional limitations and terms about required after trial to access the service. **39**. Intuitive Parking Assist (IPA) is designed to assist drivers in avoiding potential collisions at speeds of 9 mph or less. Certain vehicle and evironmental factors, including a voisit (IPA) is designed to assist drivers in avoiding potential collisions at speeds of 9 mph or less. Certain vehicle and evironmental factors, including an object's speed, shape, size and composition, may affect the system's effectiveness. Always look around outside the vehicle delivery are warranted for the same time as the new vehicle and evironmental factors, including an object's speed of 9 mph or less. Certain vehicle and evironmental factors, including an object's speed of 12 months from the date of purchase or installation, regardless of mileage, or the remainder of any applicable new vehicle limited warranty, whichever is greater. Accessories purchased over the counter are covered for 12 months from the date of purchase. For all Accessories, refer to your accessory limited warranty or documentation that accompanies accessory purchase for coverage and conditions. #1. The SmartAccess system may interfere with some pacemakers or cardiac defibrillators. If you have one of these medical devices, please talk to your doctor to see if you should deactivate this system. Smart Access fob into the vehicle. The engine will only start if the code in the transponder chip is set to can be costly to replace. If you lose a key or fob, your Lexus dealer can help or you can go to www.aloa.org to find a qualified locksmith in your area who can perform high-security key service. **43.** Tire life may be substantially less than mileage expectancy, depending on driving conditions. BBS is a registered trademark of BBS of America, Inc. 44. Cargo and load capacity limited by weight and distribution. Always properly secure cargo and cargo area. 45. This floor liner or mat was designed specifically for use in your model and model year vehicle. To avoid potential interference with pedal operation, each liner or mat was designed specifically for use in your model and model year vehicle. To avoid potential interference with pedal operation, each liner or mat was designed specifically for use in your model and interference with pedal operation. line ror mat. 46, Lexus Genuine Accessory Warranty will only apply when the installation is performed by a trained Lexus-approved installation is performed by a trained Lexus Point Protection Film by 3MTM is designed for specific sections of the vehicle most prome to chipping and may vary depending on vehicle applications may require an additional charge. Lexus Genuine Accessory Warranty only applies when installation is performed by a trained Lexus-approved installer. See Lexus dealer for details.

Lexus strives to build vehicles to match customer interest, and thus they typically are built with popular options and option packages. Not all options/packages are available in Jurgers of the country. See lexus.com for information about options/packages commonly available in your area. If you would prefer a vehicle without any or with different options, contact your dealer to check for current availability of placing a special order. Specifications, leatures, equipment, technical data, performance figures, point of information available in Jurgers, shown using stores are available in and color and LUSA. vehicles show may be prototypes, shown using stores are available at time of publishing, are subject to change without notice, and three representability. For more inder the store and use are for maintand USA. vehicles at 800-USA-texture figures are available at time of publishing, are stores at 800-USA-texture figures are available. For more inder versions, shown using stores at 800-USA-texture figures are available at time of publishing, are stores at 800-USA-texture figures are available. For more inder versions, shown using stores at 800-USA-texture figures are available at time of publications, contact years at 800-USA-texture figures at

P25082 (11/21) ©2021 Lexus, a Division of Toyota Motor Sales, U.S.A., Inc.